# Pink® Batts® Glass Wool Insulation: Segments, Blankets and Boards

Environmental Product Declaration for Comfortech Building Performance Solutions®

In accordance with ISO 14025 and EN 15804





ENVIRONMENTAL PRODUCT DECLARATION

Programme operator: Technical Rules:

The Australasian EPD Programme
www.epd-australasia.com
The Australasian EPD Programme
Instructions of the Australasian EPD Programme —
a Regional Annex to the General Programme Instructions (2018)
Construction Products and Construction Services 2012:01,
Version 2.2, 2017-05-30
Sub-PCR-1 Thermal Insulation Products
(EN 16783) of the International EPD® System Product Category Rules (PCR):

Programme:	The Australasian EPD Programme www.epd-australasia.com
Programme operator:	The Australasian EPD Programme
Technical Rules:	Instructions of the Australasian EPD Programme — a Regional Annex to the General Programme Instructions (2018)
Product Category Rules (PCR):	Construction Products and Construction Services 2012:01, Version 2.2, 2017-05-30 Sub-PCR-1 Thermal Insulation Products (EN 16783) of the International EPD® System
EPD registration number:	S-P-01169
Approval date:	2019-01-17
Valid until:	2024-01-17
Geographical scope:	New Zealand



## **Environmental Product Declaration**

## **Company Specific Information**

Comfortech Building Performance Solutions®, the country's foremost manufacturer and supplier of insulation products, has been operating in New Zealand for over 100 years. We pride ourselves on keeping homes and workplaces warm, dry, healthy and quiet with our range of insulation products, including our Pink® Batts® insulation, Pink® Superbatts® insulation and our national PinkFit® installer service.

The Pink® Batts® brand is market leader in the New Zealand insulation industry. Locally made for New Zealand conditions, we make and supply products you can trust - with independent accreditations from BRANZ, GREENGUARD and Eco Choice Aotearoa.

Our commitment to continued development, product safety and sustainability, the Pink® Batts® Lifetime Warranty and excellent customer service assure you that what you are getting is the best insulation for your build.

Backed by our national team of insulation experts, easily accessible data sheets, technical and product information, you will never be short of support or advice.



















pinkbatts.co.nz 0800 746 522



## **Environmental Product Declaration**

### **General Information**

An Environmental Product Declaration, or EPD, is a standardised and verified way of quantifying the environmental impacts of a product based on a consistent set of rules known as a PCR (Product Category Rules).

Environmental product declarations within the same product category from different programmes may not be comparable. EPDs of construction products may not be comparable if they do not comply with EN 15804.

Declaration owner:	Comfort	ech Building Performance Solutions®					
	WEB	comfortech.co.nz					
COMFORTECH	EMAIL	technicalsupport@comfortech.co.nz					
BUILDING PERFORMANCE SOLUTIONS	POST	PO Box 12 349, Penrose Auckland 1642, New Zealand					
EPD produced by:	thinkste	p Ltd					
	WEB	thinkstep.com					
thinkstep	EMAIL	anz@thinkstep.com					
Australia	POST	11 Rawhiti Road, Pukerua Bay, Wellington 5026, New Zealand					
EPD programme operator:	The Australasian EPD Programme Ltd						
	WEB	epd-australasia.com					
AUSTRALASIA EPD	EMAIL info@epd-australasia.com						
ENVIRONMENTAL PRODUCT DECLARATION	POST	69 Rutherford Street, Hutt Central, Lower Hutt 5010, New Zealand					
CEN standard EN 15804 serve	d as the c	ore PCR					
PCR:	30 (valid u	2:01 Construction Products and Construction Services 2012:01, Version 2.2, 2017-05- intil 2019-03-03) -1 Thermal Insulation Products (EN 16783) of the International EPD® System					
PCR review was conducted by:	The Techr	nical Committee of the International EPD® System					
Independent verification of the declaration and data, according to ISO 14025:		rocess certification (Internal) erification (External)					
Third party verifier:	Kimberly	y Robertson, Catalyst Ltd					
	EMAIL	kimberly.robertson@catalystnz.co.nz					
Accredited or approved by:	The Austi	ralasian EPD® Programme					



## **Environmental Product Declaration**

## **Glass Wool Range**

#### **Segments and Blankets**

Pink® Batts® has a range of glass wool insulation products with proven performance you can use with confidence. Pink® Batts® glass wool insulation has a number of product features across the wall, ceiling, floor and blanket range.

- · Non-combustible
- Bio soluble
- · Made from over 80% recycled glass
- Made in New Zealand
- High R-values
- · Provides acoustic and thermal benefits
- Easy to install
- Made to meet or exceed the requirements of the New Zealand Building Code (NZBC)
  - Pink® Batts® range: Used to meet R-value levels of thermal performance to the requirements of the NZBC
  - Pink® SuperBatts® range: At least 25mm wider than the standard Pink® Batts® range, this range has been specifically designed to address the May 2023 H1 Building code changes

#### **Boards**

Comfortech® has a standard list of board products and also produce boards to suit customer specification based on size (width, length and thickness) and density. Boards are not tested for R-value. Boards are used for thermal as well as acoustic insulation.





## **Environmental Product Declaration**

## Pink® Batts® Wall Insulation

Pink® Batts® wall insulation is used to thermally insulate timber and steel framed walls. It fits easily into standard wall constructions and can be easily cut to fit in non-standard constructions.

- Range of R-values from R1.0 R4.3
- 70mm, 90mm and 140mm thicknesses
- · Narrow wall for different frame spacings
- Steel and masonry sizes

PRODUCT GLASS WOOL RANGE	Product Code	Size (mm)	Nominal Stabilised Thickness (mm)	Nominal Total Area Per Bale (m²)	Approx. Coverage Per Bale* (m²)	Eco Choice Aotearoa (Environmental Choice)	Environmental Product Declaration	BRANZ Appraisal Number		
WALL - THERMAL INSULATION										
MASONRY										
R1.0 Pink® Batts®	7160110	1220 x 580	40	21.2	-	<b>Ø</b>	<b>✓</b>	238		
R1.2 Pink® Batts®	7160134	1220 x 580	50	17	-	<b>Ø</b>	<b>✓</b>	238		
70mm WALL RANGE										
R.2.2 Pink® Batts® Classic	7160248	1140 x 560	70	6.4	7.5	<b>&gt;</b>	<b>✓</b>	238		
90mm WALL RANGE										
R1.8 Pink® Batts® Classic - Wall	7127118	1140 x 560	90	16.6	19.6	<b>&gt;</b>	<b>✓</b>	238		
R2.2 Pink® Batts® Classic - Wall	7127122	1140 x 560	90	13.4	15.8		<b>✓</b>	238		
R2.2 Pink® Batts® Steel - Wall	7160214	1220 x 610	90	15.6	15.6	<b>&gt;</b>	<b>✓</b>	238		
R2.2 Pink® Batts® - Narrow Wall	7160243	1140 x 360	90	9	11.2		<b>✓</b>	238		
R2.4 Pink® Batts® Classic - Wall	7127124	1140 x 560	90	10.2	12.1	<b>&gt;</b>	<b>✓</b>	238		
R2.6 Pink® Batts® Ultra® - Wall	7127126	1140 x 560	90	9.6	11.3	<b>&gt;</b>	<b>✓</b>	238		
R2.6 Pink® Batts® Ultra® - Narrow Wall	7160244	1140 x 360	90	7.4	9.2	<b>&gt;</b>	<b>✓</b>	238		
R2.8 Pink® Batts® Ultra® - Wall	7127128	1140 x 560	90	6.4	7.5		<b>✓</b>	238		



# **Environmental Product Declaration**

PRODUCT GLASS WOOL RANGE	Product Code	Size (mm)	Nominal Stabilised Thickness (mm)	Nominal Total Area Per Bale (m²)	Approx. Coverage Per Bale* (m²)	Eco Choice Aotearoa (Environmental Choice)	Environmental Product Declaration	BRANZ Appraisal Number		
140mm WALL RANGE										
R3.2 Pink® Batts® Ultra® - Wall	7127132	1140 x 560	140	9.6	11.3	<b>Ø</b>	<b>✓</b>	238		
R3.2 Pink® Batts® Ultra® - Narrow Wall	7160245	1140 x 360	140	7	8.6	<b>&gt;</b>	<b>✓</b>	238		
R3.6 Pink® Batts® Ultra® - Wall	7127136	1140 x 560	140	7	8.3	<b>&gt;</b>	<b>✓</b>	238		
R4.0 Pink® Batts® Ultra® - Wall	7127140	1140 x 560	140	5.1	6	<b>&gt;</b>	<b>✓</b>	238		
R4.0 Pink® Batts® Ultra® - Narrow Wall	7160246	1140 x 360	140	4.1	5	<b>&gt;</b>	<b>✓</b>	238		
R4.3 Pink® Batts® Ultra® - Wall	7127143	1140 x 560	140	3.2	3.8	<b>&gt;</b>	<b>⊘</b>	238		

## **Environmental Product Declaration**

## Pink® Batts® Ceiling Insulation

Pink® Batts® ceiling insulation is used to thermally insulate ceilings in new homes, be retrofitted into existing homes without insulation, or over existing insulation for better performance. It fits easily into standard ceiling constructions and can be easily cut to fit in non-standard constructions.

- Range of R-values from R1.8 R7.0
- Varying thicknesses
- Skillion roof products with maximum thickness to help maintain required air gaps. Available in a range of R-values from R1.0 to R7.4

PRODUCT GLASS WOOL RANGE	Product Code	Size (mm)	Nominal Stabilised Thickness (mm)	Nominal Total Area Per Bale (m²)	Approx. Coverage Per Bale* (m²)	Eco Choice Aotearoa (Environmental Choice)	Environmental Product Declaration	BRANZ Appraisal Number
ROOF – CEILING THERMAL INSULATION	ON							
R1.8 Pink® Batts® Classic	7110118	1220 x 432	95	13.7	14.4	<b>Ø</b>	<b>✓</b>	238
R2.2 Pink® Batts® Classic	7110122	1220 x 432	115	12.6	13.3	<b>⊘</b>	<b>✓</b>	238
R2.6 Pink® Batts® Classic	7110126	1220 x 432	140	10.5	11.1	<b>&gt;</b>	<b>✓</b>	238
R2.6 Pink® Batts® R2.6C 110mm†	7160266	1220 x 432	110	9.5	10	<b>&gt;</b>	<b>✓</b>	238
R3.0 Pink® Batts® R3.0C 160mm†	7160265	1220 x 432	160	8.4	8.9	<b>&gt;</b>	<b>✓</b>	238
R3.2 Pink® Batts® Classic	7110132	1220 x 432	170	8.4	8.8	<b>&gt;</b>	<b>✓</b>	238
R3.6 Pink® Batts® Classic	7110136	1220 x 432	180	7.4	7.7	<b>&gt;</b>	<b>✓</b>	238
R4.0 Pink® Batts® Ultra®	7110140	1220 x 432	195	6.3	6.6	<b>&gt;</b>	<b>✓</b>	238
R4.5 Pink® Superbatts®	7113145	1220 x 460	210	5.6	5.5	<b>&gt;</b>	<b>✓</b>	238
R5.0 Pink® Superbatts®	7113150	1220 x 460	225	4.5	4.4	<b>⊘</b>	<b>✓</b>	238
R6.0 Pink® Superbatts®	7113160	1220 x 460	245	3.9	3.8	<b>V</b>	<b>✓</b>	238
R7.0 Pink® Superbatts®	7113170	1220 x 460	275	3.4	3.3	<b>Ø</b>	<b>✓</b>	238
ROOF – SKILLION THERMAL INSULAT	TON							
R1.0 Pink® Superbatts®	7113210	1220 x 580	40 max	17	17.6	<b>✓</b>	<b>✓</b>	767



<sup>†</sup> For use in a two-layer ceiling solution with a Pink® Superbatts®.

# **Environmental Product Declaration**

PRODUCT GLASS WOOL RANGE	Product Code	Size (mm)	Nominal Stabilised Thickness (mm)	Nominal Total Area Per Bale (m²)	Approx. Coverage Per Bale* (m²)	Eco Choice Aotearoa (Environmental Choice)	Environmental Product Declaration	BRANZ Appraisal Number			
R3.2 Pink® Batts®	7110232	1220 x 432	115 max	3.7	3.9	<b>&gt;</b>	<b>✓</b>	767			
R3.6 Pink® Batts®	7110236	1220 x 432	165 max	6.3	6.6	<b>&gt;</b>	<b>✓</b>	767			
R4.5 Pink® Batts®	7110245	1220 x 432	165 max	3.2	3.3	<b>&gt;</b>	<b>✓</b>	767			
R5.0 Pink® Superbatts®	7113250	1220 x 560	180 max	4.1	4.4	<b>&gt;</b>	<b>◇</b>	767			
R6.0 Pink® Superbatts®	7113260	1220 x 560	230 max	4.1	4.4		<b>✓</b>	767			
R7.4 Pink® Superbatts®	7113274	1220 x 560	275 max	3.4	3.7	<b>(</b>	V	767			
ROOF – CEILING THERMAL RETROFIT	ROOF – CEILING THERMAL RETROFIT INSULATION										
R2.9 Pink® Batts®	7110129	1220 x 432	150	9.5	10	<b>Ø</b>	<b>✓</b>	238			
R3.3 Pink® Batts®	7110133	1220 x 432	175	8.4	8.8	<b>Ø</b>	<b>⊘</b>	238			

## **Environmental Product Declaration**

## Pink® Batts® Floor Insulation

Pink® Batts® floor insulation reduces heat loss in new and existing homes with suspended floors and eliminates draughts through exposed floorboards. Fits easily into standard floor constructions and can be easily cut to fit in non-standard constructions.

- Available in R2.6 and R3.2
- Narrow and Wide for different joist spacings

PRODUCT GLASS WOOL RANGE	Product Code	Size (mm)	Nominal Stabilised Thickness (mm)	Nominal Total Area Per Bale (m²)	Approx. Coverage Per Bale* (m²)	Eco Choice Aotearoa (Environmental Choice)	Environmental Product Declaration	BRANZ Appraisal Number
FLOOR - THERMAL INSULATION								
R2.6 Pink® Batts® SnugFloor® Narrow^	7131451	1220 x 480	110	8.8	8.2	<b>Ø</b>	<b>✓</b>	632
R2.6 Pink® Batts® SnugFloor® Wide^	7131601	1220 x 580	110	10.6	10.6	<b>⊘</b>	<b>✓</b>	632
R3.2 Pink® Batts® SnugFloor® Narrow^	7134832	1220 x 480	140	8.2	7.7	<b>&gt;</b>	<b>✓</b>	632
R3.2 Pink® Batts® SnugFloor® Wide^	7135832	1220 x 580	140	8.5	8.5	<b>⊘</b>	<b>✓</b>	632

## Pink® Batts® Acoustic Insulation

Pink® Batts® acoustic insulation provides acoustic benefits in internal walls and midfloors. It fits easily into standard constructions and can be easily cut to fit in non-standard constructions. Pink® Batts® Silencer® wall insulation is designed for use in internal walls only, where acoustic thermal properties are desired.

- · Internal Wall and Midfloor available
- Different thicknesses for wall-acoustic insulation

PRODUCT GLASS WOOL RANGE	Product Code	Size (mm)	Nominal Stabilised Thickness (mm)	Nominal Total Area Per Bale (m²)	Approx. Coverage Per Bale* (m²)	Eco Choice Aotearoa (Environmental Choice)	Environmental Product Declaration	BRANZ Appraisal Number
WALL - ACOUSTIC INSULATION								
Pink® Batts® Silencer® 100mm^	7317001	1140 x 560	100	12.8	14.4	-	<b>⊘</b>	х
Pink® Batts® Silencer® 75mm^	7317003	1140 x 560	75	16.6	18.8	-	<b>&gt;</b>	х



<sup>^</sup> Product does not have Lifetime Warranty.

## **Environmental Product Declaration**

PRODUCT GLASS WOOL RANGE	Product Code	Size (mm)	Nominal Stabilised Thickness (mm)	Nominal Total Area Per Bale (m²)	Approx. Coverage Per Bale* (m²)	Eco Choice Aotearoa (Environmental Choice)	Environmental Product Declaration	BRANZ Appraisal Number
FLOOR – ACOUSTIC INSULATION								
Pink® Batts® Silencer® Mid Floor^	7310051	1140 x 432	150	4.9	5.2	-	V	х

## Pink® Batts® Building Insulation Blanket

Pink® Batts® Building Insulation Blanket (BIB) is used to thermally insulate commercial and industrial buildings. It comes in large lengths to increase installation efficiency when large quantities of insulation are required.

- Range of R-values from R1.2 R3.6
- · Can be used in wall or roof applications
- Comes in varying lengths up to 24 metres for R1.2

PRODUCT GLASS WOOL RANGE	Product Code	Size (mm)	Nominal Stabilised Thickness (mm)	Nominal Total Area Per Bale (m²)	Approx. Coverage Per Bale* (m²)	Eco Choice Aotearoa (Environmental Choice)	Environmental Product Declaration	BRANZ Appraisal Number
ROOF – BUILDING INSULATION BLANKET (BIB)								
R1.2 Pink® Batts® BIB	7250501	24000 x 1200	50	28.8	N/A	<b>&gt;</b>	<b>✓</b>	238
R1.8 Pink® Batts® BIB	7270501	20000 x 1200	75	24	N/A	<b>&gt;</b>	<b>✓</b>	238
R2.4 Pink® Batts® BIB	7290501	16000 x 1200	95	19.2	N/A	<b>&gt;</b>	<b>✓</b>	238
R2.6 Pink® Batts® BIB	7200501	14000 x 1200	105	16.8	N/A	<b>&gt;</b>	<b>✓</b>	238
R3.2 Pink® Batts® BIB	7200502	12000 x 1200	125	14.4	N/A	<b>&gt;</b>	<b>✓</b>	238
R3.6 Pink® Batts® BIB	7200503	10000 x 1200	140	12	N/A	<b>&gt;</b>	<b>⊘</b>	238







# **Environmental Product Declaration**

## Boards, FEI, ISB and LEI Industrial Insulation

High density glass wool insulation in board form for commercial and industrial applications.

- FEI: Flexible equipment insulation
- · ISB: Intermediate service board
- Boards typically start at 32kg/m3 and as low as 25mm thick

PRODUCT	Size (mm)	Thickness (mm)	Area Per Bale (m²)	Pieces Per Bale	Approx. kg/m²**
INDUSTRIAL INSULATION (<350°C)					
FEI Boards 25mm	1200 x 900	25	28.1	26	0.90
FEI Boards 50mm	1200 x 900	50	13.0	12	1.80
FEI Boards 75mm	1200 x 900	75	8.6	8	2.7
FEI Boards 100mm	1200 x 900	100	7.6	7	3.6
INDUSTRIAL INSULATION (<450°C)					
ISB Boards 25mm	1200 x 900	25	21.6	20	1.125
ISB Boards 50mm	1200 x 900	50	10.8	10	2.25
ISB Boards 75mm	1200 x 900	100	5.4	5	4.50





## **Environmental Product Declaration**

#### **Technical Information**

#### Comfortech® Products Covered By EPD

This EPD covers Pink® Batts® glass wool insulation manufactured at the Comfortech® site in Auckland, New Zealand. Data for some specific products is outlined in Table 1.

Table 1: Pink® Batts® specific products

PRODUCT	R-Value	Mass Per Area	Density
Pink® Batts® Ceiling Insulation	R 4.0	1.59	8.11
Pink® Batts® Wall Insulation	R 2.2	0.99	11.02
FEI Boards 50mm	N/A	1.8	36

### **Declared Unit**

This EPD is valid for a declared unit of 1m2 of Pink® Batts® Ultra R4.0® Ceiling Insulation and 1m2 FEI board (50mm). Results for 1kg of glasswool insulation product are also given to allow for results to be calculated for other products. To calculate results, simply multiply the 1 kg results by the mass/area values per product (approx kg/m2) given in the product tables.

## **Product Description**

Pink® Batts® insulation (segments and blankets) are produced to standard AS/NZS 4859.1 Boards undergo rigorous internal quality assurance procedures similar to the segments and blankets.

**Table 2: Industry classification** 

PRODUCT	Classification	Code	Category
Pink® Batts® Ceiling Insulation	UN CPC Ver.2	54650	Insulation Services
Pink® Batts® Wall Insulation		3239	Other Building Installation Services
FEI Boards 50mm	ANZSIC 2006	2010	Glass and Glass Product Manufacturing

## **Environmental Product Declaration**

## **Product Manufacturing**

#### **Description of Manufacturing Process**

The principal operation carried out by Comfortech Building Performance Solutions® at its Penrose site is the manufacture of glass fibre insulation materials from recycled window glass. The processes include:

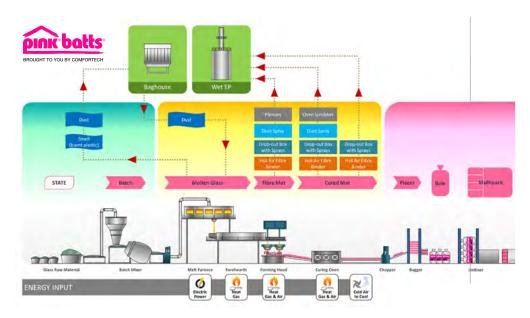
- · Mixing of dry raw materials for glass manufacture
- Melting of glass and subsequent spinning of glass fibre
- · Adding binder to the glass fibre, the forming of a fibre glass mat and its subsequent curing in an oven
- Cutting, packing and dispatching of finished products
- · Product is packaged in polyethylene wrap

## **Product Composition**

**Table 3: Materials** 

MATERIAL	% Composition for 1kg Glass Wool Insulation		
Recycled window glass	78-84%		
Borax	6-7%		
Feldspar sand	5-6%		
Limestone and soda ash	1-2%		
Phenolic binder	2.5-10%		

## **The Manufacturing Process**





# **Environmental Product Declaration**

## **System Boundaries**

As shown in the table below, this EPD is of the 'cradle-to-gate' type. Other life cycle stages are dependent on particular scenarios and best modelled at the building level.

Table 2: Modules included in the scope of the EPD

P	roduct stag	je	Constr proces				U	se stag	e			End of life stage			Benefits and loads beyond the system boundary	
Raw material supply	Transport of raw materials	Manufacturing	Transport to customer	Construction / Installation	Use	Maintenance	Repair	Replacement	Refurbishment	Operational energy use	Operational water use	Deconstruction/Demolition	Transport to waste processing	Waste processing	Disposal	Reuse- Recovery- Recycling- potential
A1	A2	A3	A4	A5	B1	B2	В3	B4	B5	B6	B7	C1	C2	СЗ	C4	D
Х	Х	Х	MND	MND	MND	MND	MND	MND	MND	MND	MND	MND	MND	MND	MND	MND

X = included in the EPD; MND = Module not declared (such a declaration shall not be regarded as an indicator result of zero)

## **Production (Module A1-A3)**

The production stage includes the environmental impacts associated with raw material extraction and processing of inputs; transport to, between and within Pink® Batts® manufacturing site; and manufacturing of Pink® Batts® products ready for distribution at the exit gate of the manufacturing site.

The production process is as follows:



#### Glass batch mixing

About 80% of the raw material for the manufacture of the insulation products is crushed window glass. The recycled window glass used in the process is purchased as a crushed material suitable for blending with the other raw materials. The appropriate quantities of each of these raw materials are fed to a rotary mixer before being discharged to portable feed bins.



#### Melting

The melter is where the glass raw materials are fused to form the insulation glass. The glass batch is fed into the top of the refractory-lined melter and heated by three arc electrodes. When molten, the glass drops from an orifice in the centre of the melter into the forehearth.



## **Environmental Product Declaration**



#### **Temperature conditioning**

The forehearth section is where the insulation glass is allowed to run from the melter to the fiberisers. The forehearth acts as a reservoir for glass and a conditioning channel where the glass is cooled to its working temperature. Glass is pulled from the forehearth up to 24 hours per day, 7 days per week.



#### **Fiberising**

Molten glass from the forehearth falls in two streams, one into each fiberiser unit. The fiberisers are spinning bowls with small holes on the outer wall. Fibre is formed by the centrifugal action of the spinning bowls forcing the molten glass out through the holes.



#### **Forming**

The spun glass is blown down from the fiberisers through cooling water and binder application sprays. The resulting uncured product is laid down into a continuous mat by the action of large fans which draw the fibres on to a perforated conveyor.



#### Curing

All the glass fibre and resin mat passes through the curing oven. The conveyor carries the newly formed mat (Pink® Batts® insulation) through the oven to enable the thermosetting binder to cure. The first stage of the oven evaporates the majority of the water from the product. The second and third stages cure the bottom and top of the product, respectively. At the end of this process, the resin has been set into a rigid polymer which enables the product to recover after it is compressed. The oven usually operates at about 200-260 °C.



#### **Trimming**

The uncut mat then passes through a chopper where it is cut to length. The cut mat (slab product) travels along a series of conveyors.



#### **Packaging**

After the product has been bagged, it is conveyed to a heat sealer, where the ends of the bags are melted together to seal the product.

Each bag is then automatically weighed and conveyed to the unitiser where stacks of 4-5 bales are compressed and ejected into oversleeves to form unitised packs.



## **Environmental Product Declaration**

## Life Cycle Inventory (LCI) Data and Assumptions

#### **Data for Core Processes**

Primary data were used for all manufacturing operations up to the factory gate. Primary data were collected for the period May 2017 to April 2018.

#### **Background Data**

All data in the background system used for energy inputs, raw material and transport processes were from the GaBi Life Cycle Inventory Database 2018 (thinkstep 2018). Most datasets have a reference year between 2014 and 2017 and all fall within the 10-year limit allowable for generic data under EN 15804.

#### **Geographical Representativeness**

Data for energy and transport correctly reflect New Zealand conditions. Most upstream (supply chain) data used were from Europe due to a lack of consistent life cycle inventory data for New Zealand at the time this study was conducted.

#### **Electricity**

Electricity for production is based on the average New Zealand grid mix.

#### **Cut off Criteria**

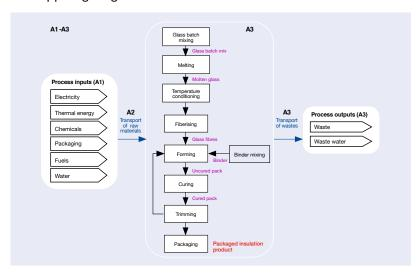
Environmental impacts relating to personnel, infrastructure and production equipment not directly consumed in the process are excluded from the system boundary as per the PCR (IEPDS 2017).

All other reported data were incorporated and modelled using the best available life cycle inventory data.

#### **Allocation**

At Comfortech® three main range of products are produced: segments, blankets and boards. Boards contain more binder than the segments and blankets making the product more rigid. Data was unavailable separately for Pink® Batts® insulation (segments and blankets) and Boards. To calculate impact for Pink® Batts® insulation (segments and blankets), it was assumed that the data provided by Comfortech® represented the production of 100% Pink® Batts® insulation (segments and blankets) and 0% Boards. To calculate impact of board it was assumed that all product by Comfortech® was now board with an increased binder content and decreased glass fibre content. Therefore, allocation was not applied in this study.

Upstream data: For all refinery products, allocation by mass and net calorific value has been applied. Materials and chemicals needed in the manufacturing process are modelled using the allocation rule most suitable for the respective product. Allocation of background data (energy and materials) taken from the GaBi 2018 databases is documented online at http://gabi-software.com/support/gabi/gabi-database-2018-lci-documentation/





## **Environmental Product Declaration**

#### **Results of Assessment**

**Note:** All indicators represent the potential to cause environmental impacts; they do not predict if specific environmental threshold, safety margins or risks will be exceeded. The actual impacts on the environment typically depends upon local, regional and/or global conditions.

#### **Environmental Impact Indicators**

An introduction to each environmental indicator is as follows. The best-known effect of each indicator is listed to the right of its name

#### Global Warming Potential (GWP) > Climate Change

A measure of greenhouse gas emissions, such as carbon dioxide and methane. These emissions increase absorption of radiation emitted by the earth, intensifying the natural greenhouse effect. Contributions to GWP can come from either fossil or biogenic sources, e.g. burning fossil fuels or burning wood. GWP is reported both including biogenic carbon (GWPIB) and excluding biogenic carbon (GWPEB).

#### Ozone Depletion Potential (ODP) > Ozone Hole

A measure of air emissions that contribute to the depletion of the stratospheric ozone layer, causing higher levels of ultraviolet B (UVB) to reach the earth's surface with detrimental effects on humans, animals and plants.

#### Acidification Potential (AP) > Acid Rain

A measure of emissions that cause acidifying effects to the environment. Acidification potential is a measure of a molecule's capacity to increase the hydrogen ion (H+) concentration in the presence of water, thus decreasing the pH value. Potential effects include fish mortality, forest decline and the deterioration of building materials.

#### **Eutrophication Potential (EP) > Algal Blooms**

A measure of nutrient enrichment that may cause an undesirable shift in species composition and elevated biomass production in both aquatic and terrestrial ecosystems. It includes potential impacts of excessively high levels of macronutrients, the most important of which are nitrogen (N) and phosphorus (P).

#### Photochemical Ozone Creation Potential (POCP) > Smog

A measure of emissions of precursors that contribute to ground level smog formation (mainly ozone O3), produced by the reaction of VOCs and carbon monoxide in the presence of nitrogen oxides under the influence of UV light. Ground level ozone may be harmful to human and ecosystem health and may also damage crops.

#### Abiotic Depletion Potential > Resource Consumption

The consumption of non-renewable resources leads to a decrease in the future availability of the functions supplied by these resources. Depletion of mineral resource elements (ADPE) and non-renewable ossil energy resources (ADPF) are reported separately.





# **Environmental Product Declaration**

## **Results of Assessment**

Table 3: A1-A3 Impacts for 1kg of Pink® Batts® Insulation

	Unit	1kg of Pink® Batts® Insulation
ENVIRONMENTAL IMPACT INDICATORS		
Global warming potential (total)	kg CO <sub>2</sub> -eq.	0.96
Depletion potential of the stratospheric ozone layer	kg CFC11-eq.	1.60E-13
Acidification potential of land and water	kg SO <sub>2</sub> -eq.	0.00404
Eutrophication potential	kg PO <sub>4</sub> ³eq.	8.39E-04
Photochemical ozone creation potential	kg C <sub>2</sub> H <sub>4</sub> -eq.	3.32E-04
Abiotic depletion potential - Elements	kg Sb-eq.	3.44E-07
Abiotic depletion potential - Fossil fuels	MJ	14.5
RESOURCE USE		
Renewable primary energy as energy carrier	MJ	9.25
Renewable primary energy resources as material utilisation	MJ	0
Total use of renewable primary energyresources	MJ	9.25
Non-renewable primary energy as energy carrier	MJ	13.8
Non-renewable primary energy as material utilisation	MJ	0.894
Total use of non-renewable primary energy resources	MJ	14.7
Use of secondary material	kg	0.864
Use of renewable secondary fuels	MJ	3.72E-10
Use of non-renewable secondary fuels	MJ	4.37E-09
Use of net fresh water	m³	0.0298
WASTE AND OUTPUT FLOW INDICATORS		
Hazardous waste disposed	kg	1.01E-08
Non-hazardous waste disposed	kg	0.129
Radioactive waste disposed	kg	8.37E-05
Components for re-use	kg	0.00909
Materials for recycling	kg	0.00346
Materials for energy recovery	kg	0
Exported electrical energy	MJ	0
Exported thermal energy	MJ	0

# **Environmental Product Declaration**

## **Results of Assessment**

Table 6: A1-A3 Impacts for 1m<sup>2</sup> of R4.0 Pink<sup>®</sup> Batts<sup>®</sup> Ceiling Insulation

	Unit	1m² R4.0 Pink® Batts® Ceiling Insulation
ENVIRONMENTAL IMPACT INDICATORS		
Global warming potential (total)	kg CO <sub>2</sub> -eq.	1.53
Depletion potential of the stratospheric ozone layer	kg CFC11-eq.	2.54E-13
Acidification potential of land and water	kg SO <sub>2</sub> -eq.	0.00642
Eutrophication potential	kg PO <sub>4</sub> 3eq.	0.00133
Photochemical ozone creation potential	kg C <sub>2</sub> H <sub>4</sub> -eq.	5.28E-04
Abiotic depletion potential - Elements	kg Sb-eq.	5.47E-07
Abiotic depletion potential - Fossil fuels	MJ	23
RESOURCE USE		
Renewable primary energy as energy carrier	MJ	14.7
Renewable primary energy resources as material utilisation	MJ	0
Total use of renewable primary energyresources	MJ	14.7
Non-renewable primary energy as energy carrier	MJ	21.9
Non-renewable primary energy as material utilisation	MJ	1.42
Total use of non-renewable primary energy resources	MJ	23.4
Use of secondary material	kg	1.37
Use of renewable secondary fuels	MJ	5.92E-10
Use of non-renewable secondary fuels	MJ	6.95E-09
Use of net fresh water	m³	0.0474
WASTE AND OUTPUT FLOW INDICATORS		
Hazardous waste disposed	kg	1.61E-08
Non-hazardous waste disposed	kg	0.205
Radioactive waste disposed	kg	1.33E-04
Components for re-use	kg	0.0145
Materials for recycling	kg	0.0055
Materials for energy recovery	kg	0
Exported electrical energy	MJ	0
Exported thermal energy	MJ	0

# **Environmental Product Declaration**

## **Results of Assessment**

Table 7: A1-A3 impacts for 1m<sup>2</sup> of R2.2 Pink<sup>®</sup> Batts<sup>®</sup> Wall insulation

	Unit	1m² R2.2 Pink® Batts® Wall Insulation
ENVIRONMENTAL IMPACT INDICATORS		
Global warming potential (total)	kg CO <sub>2</sub> -eq.	1.02
Depletion potential of the stratospheric ozone layer	kg CFC11-eq.	1.69E-13
Acidification potential of land and water	kg SO <sub>2</sub> -eq.	0.00428
Eutrophication potential	kg PO <sub>4</sub> 3eq.	8.89E-04
Photochemical ozone creation potential	kg C <sub>2</sub> H <sub>4</sub> -eq.	3.52E-04
Abiotic depletion potential - Elements	kg Sb-eq.	3.65E-07
Abiotic depletion potential - Fossil fuels	MJ	15.4
RESOURCE USE		
Renewable primary energy as energy carrier	MJ	9.81
Renewable primary energy resources as material utilisation	MJ	0
Total use of renewable primary energyresources	MJ	9.81
Non-renewable primary energy as energy carrier	MJ	14.6
Non-renewable primary energy as material utilisation	MJ	0.948
Total use of non-renewable primary energy resources	MJ	15.6
Use of secondary material	kg	0.915
Use of renewable secondary fuels	MJ	3.95E-10
Use of non-renewable secondary fuels	MJ	4.63E-09
Use of net fresh water	m³	0.0316
WASTE AND OUTPUT FLOW INDICATORS		
Hazardous waste disposed	kg	1.07E-08
Non-hazardous waste disposed	kg	0.136
Radioactive waste disposed	kg	8.87E-05
Components for re-use	kg	0.00964
Materials for recycling	kg	0.00367
Materials for energy recovery	kg	0
Exported electrical energy	MJ	0
Exported thermal energy	MJ	0

# **Environmental Product Declaration**

## **Results of Assessment**

Table 8: A1-A3 Impacts for 1kg of Boards

	Unit	1kg of boards
ENVIRONMENTAL IMPACT INDICATORS		
Global warming potential (total)	kg CO <sub>2</sub> -eq.	1.10
Depletion potential of the stratospheric ozone layer	kg CFC11-eq.	2.12E-13
Acidification potential of land and water	kg SO <sub>2</sub> -eq.	0.00540
Eutrophication potential	kg PO₄³eq.	0.00113
Photochemical ozone creation potential	kg C <sub>2</sub> H <sub>4</sub> -eq.	4.60E-04
Abiotic depletion potential - Elements	kg Sb-eq.	3.72E-07
Abiotic depletion potential - Fossil fuels	MJ	18.0
RESOURCE USE		
Renewable primary energy as energy carrier	MJ	9.47
Renewable primary energy resources as material utilisation	MJ	0
Total use of renewable primary energyresources	MJ	9.47
Non-renewable primary energy as energy carrier	MJ	17.4
Non-renewable primary energy as material utilisation	MJ	0.894
Total use of non-renewable primary energy resources	MJ	18.3
Use of secondary material	kg	0.824
Use of renewable secondary fuels	MJ	3.72E-10
Use of non-renewable secondary fuels	MJ	4.37E-09
Use of net fresh water	m³	0.0299
WASTE AND OUTPUT FLOW INDICATORS		
Hazardous waste disposed	kg	1.20E-08
Non-hazardous waste disposed	kg	0.152
Radioactive waste disposed	kg	1.26E-04
Components for re-use	kg	0.0200
Materials for recycling	kg	0.00349
Materials for energy recovery	kg	0
Exported electrical energy	MJ	0
Exported thermal energy	MJ	0

# **Environmental Product Declaration**

## **Results of Assessment**

Table 9: A1-A3 Impacts for 1m<sup>2</sup> of FEI Board - 50mm

	Unit	1m² FEI Boards 50mm
ENVIRONMENTAL IMPACT INDICATORS		
Global warming potential (total)	kg CO <sub>2</sub> -eq.	1.98
Depletion potential of the stratospheric ozone layer	kg CFC11-eq.	3.816E-13
Acidification potential of land and water	kg SO <sub>2</sub> -eq.	0.00972
Eutrophication potential	kg PO <sub>4</sub> ³eq.	0.00203
Photochemical ozone creation potential	kg C <sub>2</sub> H <sub>4</sub> -eq.	0.000828
Abiotic depletion potential - Elements	kg Sb-eq.	6.696E-07
Abiotic depletion potential - Fossil fuels	MJ	32.4
RESOURCE USE		
Renewable primary energy as energy carrier	MJ	17.05
Renewable primary energy resources as material utilisation	MJ	0
Total use of renewable primary energyresources	MJ	17.05
Non-renewable primary energy as energy carrier	MJ	31.3
Non-renewable primary energy as material utilisation	MJ	1.609
Total use of non-renewable primary energy resources	MJ	32.9
Use of secondary material	kg	1.483
Use of renewable secondary fuels	MJ	6.696E-10
Use of non-renewable secondary fuels	MJ	7.866E-09
Use of net fresh water	m³	0.0538
WASTE AND OUTPUT FLOW INDICATORS		
Hazardous waste disposed	kg	2.16E-08
Non-hazardous waste disposed	kg	0.274
Radioactive waste disposed	kg	2.27E-04
Components for re-use	kg	0.036
Materials for recycling	kg	0.00628
Materials for energy recovery	kg	0
Exported electrical energy	MJ	0
Exported thermal energy	MJ	0

## **Environmental Product Declaration**

#### **Additional Environmental Information**

Our glass wool manufacturing plant is constantly looking for initiatives to reduce their environmental impact, currently our focus is on:

- Installation of new machinery to reduce waste and improve energy efficiency
- Reducing blockages and offcut scrap
- Adjusting the size of the bales to reduce the amount of plastic used in packaging
- Water conservation
- · Incorporating recycled content into plastic bale bags
- Improving collection and recycling of waste plastic from bags and unitiser oversleeves

In addition to this EPD, we also have a range of other independent certifications such as Eco Choice Aotearoa and Greenguard.

Those credentials, and their purpose, are outlined below and online at:

https://pinkbatts.co.nz/insulate-your-home/why-to-choose-pink-batts-insulation/warranty-and-credentials/

#### **Eco Choice Aotearoa**

The Eco Choice Aotearoa label identifies products and services that minimise negative impact on the environment. Pink® Batts®



glass wool insulation has been independently assessed against world class criteria across their whole life cycle. In New Zealand it is the only Type I ecolabel.

The Eco Choice Aotearoa labelling applies to all the Pink® Batts® glass wool products that are BRANZ appraised.

#### Greenguard

Pink® Batts® glass wool insulation is certified under the GREENGUARD Certification Program. Being certified for indoor air quality gives an assurance that products meet strict chemical emissions limits to help create healthier indoor environments.



GREENGUARD is not limited solely to formaldehyde, but also specify limits on VOCs, aldehydes, particulate matter, carcinogenic compounds, ammonia, odour and phthalates.

All certified products must meet stringent emissions standards based on established exposure criteria. Product samples are selected at random by UL Environment and sent off for quarterly testing.

#### Homestar®

Homestar® is an independent rating tool that measures the health, warmth and efficiency



of New Zealand houses. It is a tool developed by New Zealand Green Building Council (NZGBC).

A home is rated on a 1 (very poor) to 10 (world class) scale. Most existing NZ houses only achieve 2-3 Homestar® rating and a new home built to the NZ Building Code would achieve 3-4 Homestar. Comfortech® can contribute to achieve points in the following categories

A. Energy, Health and Comfort (EHC) To obtain a 6-star rating there is a minimum requirement of 12 points for the credit "EHC-1 Whole House Thermal Comfort", this credit is part of the EHC category.

Pink® Batts® glass wool insulation offers high R-value products that will help your project to achieve higher R-value elements.

#### B. Materials (MAT)

"MAT 1 – Sustainable Material" rewards the use of third-party certification. Pink® Batts® glass wool insulation products have an Environmental Choice accreditation, a Homestar® accepted eco label.

#### C. Management (MAN)

If the insulation is installed by PinkFit®, Comfortech® professional installers, then points can be achieved under MAN 3 – Responsible Contracting".

#### **Green Star NZ**

Green Star NZ is a rating tool for commercial buildings.



Green Star V3 has included an Innovation Category and Innovation Challenges have been introduced. Environmental Product Declarations (EPD) are considered Innovation Challenges.

Points for EPDs: 1 point is available where two different products hold current EPDs. 2 points are available where six or more different products hold current EPDs.

This EPD meets NZGBC's requirements of being "a product specific, third party EPD".



## **Environmental Product Declaration**

#### References

**EN 15804:2012+A1:2103**; Sustainability of construction works — Environmental product declarations — Core rules for the product category of construction products. Brussels: European Committee for Standardization.

**EN 16783:2017;** Thermal insulation for products - Product category rules (PCR) for factory made in-situ formed products for preparing environmental product declarations.

**ISO 14040:2006**; Environmental management – Life cycle assessment – Principles and framework. Geneva: International Organization for Standardization.


**ISO 14044:2006;** Environmental management – Life cycle assessment – Requirements and guidelines. Geneva: International Organization for Standardization.

**ISO 14025:2006**; Environmental labels and declarations — Type III environmental declarations — Principles and procedures. Geneva: International Organization for Standardization.

**PCR 2012:01**; Construction Products and Construction Services 2012:01, Version 2.2, 2017-05-30 (valid until 2019-03-03). International EPD System, Stockholm.

**thinkstep. (2018).** GaBi life cycle inventory database documentation. Leinfelden-Echterdingen, Germany: thinkstep AG. URL: http://www.gabi-software.com/support/gabi/gabi-database-2018-lci-documentation/.





BROUGHT TO YOU BY COMFORTECH®













# pinkbatts.co.nz

## 0800 45 4000

The colour PINK and Pink® are registered trademarks of Owens Corning used under license by Tasman Insulation New Zealand Ltd trading as Comfortech Building Performance Solutions®. Batts®, Superbatts® SnugFloor® and Ultra® are registered trademarks of Comfortech®. This document supersedes all previous versions and may have been superseded; is a guide only and the purchaser should ascertain the suitability of this product for the end-use situation intended and when used in conjunction with other products; and is provided without prejudice to Comfortech® standard terms of sale. Comfortech® retains the right to change specifications without prior notice. Refer to www.pinkbatts.co.nz or consult Comfortech® for further information. Do not use this product for any application not detailed in this document. All claims about this product are subject to any variation caused by normal manufacturing process and tolerances. The liability of Comfortech® and its employees and agents for any errors or omissions in this document or otherwise in relation to the product is limited to the fullest extent permitted by law. Except where the consumer acquires the goods for the purposes of a business, any rights a consumer may have under the Consumer Guarantees Act are not affected.

9-15 Holloway Place, Penrose, Auckland

August 2023

